# Willoughby Stainless Fountains



# CWBF-3WM Series Outdoor Wall Mounted Bottle Filler w/Drinking Fountain

To specify fixture and options, use the Model Number and Options page.

Example: To specify a CWBF-3WM outdoor bottle filler with drinking fountain with recessed pushbutton, and 316 stainless steel body/cap/flange in Blue color

Use the following Willoughby Model Number: CWBF-3WM-RPB-316-3-BL

## **Standard Features**

- \* Simple, vandal-resistant pushbutton or optional infrared operation
- \* Quick, 1-gallon-per-minute fill rate
- \* One-piece fully-welded construction
- \* Standard heavy duty type 304 stainless steel 10" Sched. 10 main column and 7 Ga. flange
- \* Optional marine-grade type 316 stainless steel body for installations near salt water
- \* Solid stainless steel vandal resistant anti-rotation filler spout
- \* Solid stainless steel anti-rotation drinking fountain bubbler
- \* High polished stainless steel bowl
- \* Replaceable in-line charcoal filter on inlet water supply
- \* Promotes use of environmentally friendly refillable bottles, reducing use of disposable bottles
- \* Compliant to ADA reach height guidelines
- \* Powder coat finish (color options on page 2)

## **Recommended Specifications**


Wall mounted outdoor bottle filler shall be Willoughby Model No. CWBF-3WM \_\_\_\_ (see Model Number and Options guide for actuator selection).

Model CWBF-3WM outdoor bottle filler shall be a single-level, vandal resistant drinking fountain with 304 stainless steel 10" Sched. 10 main column and 7 Ga. flange.

Filler spout shall be activated by a recessed mounted solid stainless steel pushbutton assembly which controls a lead-free, self-closing valve (optional battery operated infrared activation available). Pushbutton operation shall require less than 5 lbs. of force.

Model CWBF-3WM bottle filler shall be lead-free and in compliance with ANSI/NSF 61, Section 9 requirements.

Optional 316 stainless steel body (main column, flange, and cap) are available for applications in which the unit's exterior may come into contact with salt water.

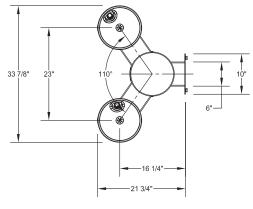


MADE IN THE U.S.A.

## **MODEL NUMBER AND OPTIONS:**

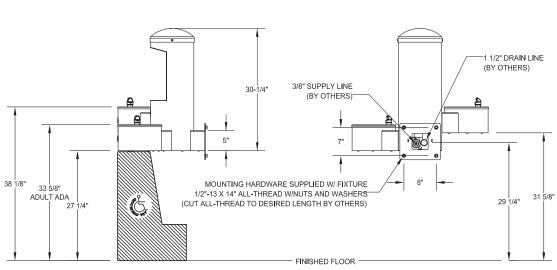
1.) Outdoor Bottle Filler Type:		4.) Colors (select one):	
CWBF-	-3WM 1 Outdoor Bottle Filler, and 2 Drinking Fountain	☐ SL	Silver
	Bowls	☐ G	Green
		☐ R	Red
2.) Bottle	Filler Actuator Options (select one):	□ BL	Blue
RPB	Recessed Push Button		Orange
🔲 во	Battery Operated Infrared Sensor	□ ∨	Violet
		☐ Y	Yellow
3.) Option	ns:	BR	Brown
316-3	316 Stainless Steel Body, Triple	□ BK	Black
SOV	Shut Off Valve	■ BE	Beige
☐ SCV	Seasonal Bowl Cover (2)	□ W	White
		YG	Yellow Green
		LBL	Light Blue
		☐ GT	Graphite (Textured
		■ MTW	Matte White

Approved For Manufacturing By:		Date:	Company:
Wall Thickness:	Wall Type:		. ,



## ADA COMPLIANCE FIXTURE COMPLIES WITH ADA ACCESSIBILITY

FIXTURE COMPLIES WITH ADA ACCESSIBILITY REQUIREMENTS WHEN INSTALLED ACCORDING TO THE STANDARD, INSTALLATION MAY REQUIRE ADDITIONAL FIXTURES, COMPONENTS AND/OR CONSTRUCTION FEATURES TO BE FULLY COMPLAINT. CONSULT THE LOCAL CODE AUTHORITY IF NEEDED.



VERIFY ALL DIMENSIONS WITH FACTORY PRIOR TO ROUGH-IN WILLOUGHBY RESERVES THE RIGHT TO MAKE CHANGES IN DESIGN AND DIMENSIONS WITHOUT FORMAL NOTICE AND WITHOUT INCURRING OBLIGATION.

visit our website at www.willoughbystainlessfountains.com

5105 West 78th Street ● Indianapolis, IN. 46268 (317) 875-0830 ● Fax: (317) 875-0837 ● (800) 428-4065

