Willoughby Stainless Fountains



CWBF-3WM Series Outdoor Wall Mounted Bottle Filler w/Drinking Fountain

To specify fixture and options, use the Model Number and Options page.

Example: To specify a CWBF-3WM outdoor bottle filler with drinking fountain with recessed pushbutton, and 316 stainless steel body/cap/flange in Blue color

Use the following Willoughby Model Number: CWBF-3WM-RPB-316-3-BL

Standard Features

- * Simple, vandal-resistant pushbutton or optional infrared operation
- * Quick, 1-gallon-per-minute fill rate
- * One-piece fully-welded construction
- * Standard heavy duty type 304 stainless steel 10" Sched. 10 main column and 7 Ga. flange
- * Optional marine-grade type 316 stainless steel body for installations near salt water
- * Solid stainless steel vandal resistant anti-rotation filler spout
- * Solid stainless steel anti-rotation drinking fountain bubbler
- * High polished stainless steel bowl
- * Replaceable in-line charcoal filter on inlet water supply
- * Promotes use of environmentally friendly refillable bottles, reducing use of disposable bottles
- * Compliant to ADA reach height guidelines
- * Powder coat finish (color options on page 2)

Recommended Specifications

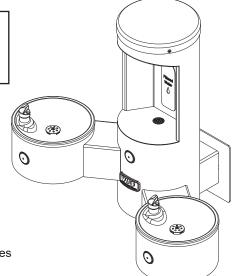
Wall mounted outdoor bottle filler shall be Willoughby Model No. CWBF-3WM ____ (see Model Number and Options guide for actuator selection).

Model CWBF-3WM outdoor bottle filler shall be a single-level, vandal resistant drinking fountain with 304 stainless steel 10" Sched. 10 main column and 7 Ga. flange.

Filler spout shall be activated by a recessed mounted solid stainless steel pushbutton assembly which controls a lead-free, self-closing valve (optional battery operated infrared activation available). Pushbutton operation shall require less than 5 lbs. of force.

Model CWBF-3WM bottle filler shall be lead-free and in compliance with ANSI/NSF 61, Section 9 requirements.

Optional 316 stainless steel body (main column, flange, and cap) are available for applications in which the unit's exterior may come into contact with salt water.



WARNING: Cancer and Reproductive Harm
- www.P65Warnings.ca.gov



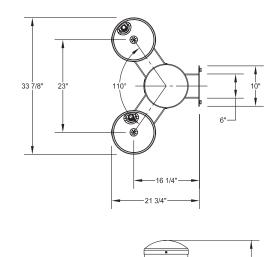
MODEL NUMBER AND OPTIONS:

1.) Outdoor Bottle Filler Type:				
☐ CWBF-3WI	M 1 Outdoor Bottle Filler, and 2 Drinking Fountain Bowls			
2.) Bottle Filler Actuator Options (select one):				
□ RPB	Recessed Push Button			
□ во				
ц во	Battery Operated Infrared Sensor			
3.) Options:				
316-3	316 Stainless Steel Body, Triple			
□ sov	Shut Off Valve			
SCV	Seasonal Bowl Cover (2)			
	Codonial Both Cotol (E)			

4.) Colors (select one):				
☐ SL	Silver			
🔲 G	Green			
☐ R	Red			
BL	Blue			
	Orange			
□ ∨	Violet			
☐ Y	Yellow			
■ BR	Brown			
BK	Black			
□ TBK	Black (Textured)			
BE	Beige			
☐ W	White			
☐ YG	Yellow Green			
LBL	Light Blue			
☐ GT	Graphite (Textured)			
■ MTW	Matte White			

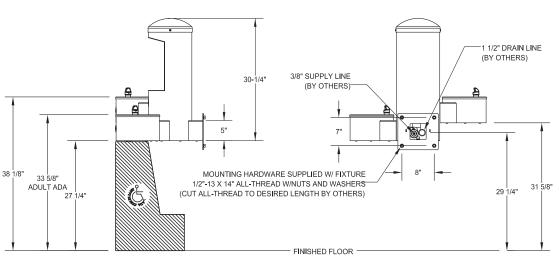
Approved For Manufacturing By:		Date:	Company:
Wall Thickness:	Wall Type:		





ADA COMPLIANCE

FIXTURE COMPLIES WITH ADA ACCESSIBILITY
REQUIREMENTS WHEN INSTALLED ACCORDING
TO THE STANDARD. INSTALLATION MAY REQUIRE
ADDITIONAL FIXTURES, COMPONENTS AND/OR
CONSTRUCTION FEATURES TO BE FULLY COMPLAINT.
CONSULT THE LOCAL CODE AUTHORITY IF NEEDED.



visit our website at www.willoughbystainlessfountains.com

5105 West 78th Street ● Indianapolis, IN. 46268 (317) 875-0830 ● Fax: (317) 875-0837 ● (800) 428-4065

